The Intelligence and Innovation

# An SIC4310 Module with UART Interface and power harvesting

### **Features Summary**

## SIC4310: RFID Tag IC with UART Interface

- Compatible with NFC tag type 2
- 228-byte EEPROM (196-byte user memory)
- Direct data transfer between RFID and UART
- Operating from either RF-harvesting or external supply
- Up to 10mA current sourcing to external circuit (depends on harvested power from RF)
- UART speed from 9600 to 115200 bps

### **Supported Protocols**

ISO14443A @106kbps

#### **Hardware Features**

- Closed Coupling Antenna: size 45 x 30 mm
- Dimension: 48 mm x 48 mm

#### **Power Options**

fully passive mode or 3.3V external supply mode

#### Interfaces

SIC4310 interface: UART 115.2 kbps

### **Operating Conditions**

- Storage temperature from -40 to 85°C
- Operating temperature from -40 to 85°C
- Input operating voltage 3.3V

#### **Information Support**

- Protocol Information
- Demonstration Android Application
- Software/Firmware source code are available per request

### **Applications**

- Firmware Upgrade via NFC
- NFC Bridge for embedded system products
- NFC powering sensor
- Metering/Vending machine
- Smart Interactive Poster
- Smart Home Appliances
- Wireless industrial machine interface
- · Customized, proprietary system RFID
- · Smart toy/ Videogames affiliate
- Display-less home appliances



SIC4310-HV, An SIC4310 Demonstration Kit with UART Interface

### **General Description**

The SIC4310-HV is a module of SIC4310, a high-performance ISO14443A RFID tag IC with UART interface from Silicon Craft Technology. SIC4310-HV can connect directly to the PC or other components via UART interface. With completed interface pins and antenna, SIC4310-HV helps user step over the hardware limit and develop the product using SIC4310 faster.

The power source of SIC4310 can be selected to be the external 3.3V power supply or harvesting power from the RF. The harvested power, not only for supplying SIC4310 itself, but it can also source the power to the external circuit up to 10mA. This feature makes SIC4310 to be the "NFC Enabler" by sourcing the power from NFC phone to the external circuit as well as communicating the data in the same time. Therefore, SIC4310 is the best match for the fully-passive battery-less applications.

All support information as well as the demonstration Android applications and are already provided on the website. However, Software and Firmware source code are available per request.

The information herein is for product information purpose. While the contents in this publication has been carefully checked; no responsibility, however, is assumed for inaccuracies. Silicon Craft Technology Co., Ltd. reserves the right to make changes to the products contained in this publication in order to improve design, performance or reliability.

The Intelligence and Innovation

## **Revision History**

Revision	Date	Description/ Change / Updated / Comment	Hardware version	Product Code
1.0	August	1 <sup>st</sup> Release	SIC4310- HV v5.0	P102HS4310HV-01
	2013			

# **Ordering Information**

Product Code	Package
P102HS4310HV-01	An SIC4310 Module with UART Interface and
	power harvesting

## The Intelligence and Innovation

## 1. Functional Overview

The SIC4310-HV is an SIC4310 Module with UART Interface and power harvesting. Its main purpose is to give the "plug-and-play" experience about the RFID Tag IC with UART Interface "SIC4310".

**Figure 2** shows a simplified schematic diagram of the SIC4310-HV. The RF connection topology of the SIC4310-HV is a close-coupling antenna network. The power supply can be either an external 3.3V or the harvested power from RF\*.

Demonstration software for Android phone is able to download at Google Play store. It can be used as a guideline based on the applications. The sample GUI pictures of the demonstration software are illustrated in **Figure 1**.

\*For supplying external 3.3V to SIC4310-HV, please read the application note "Supplying the external power to SIC4310" to understand how to supply the power to SIC4310.



Figure 1 The GUI pictures of the demonstration software



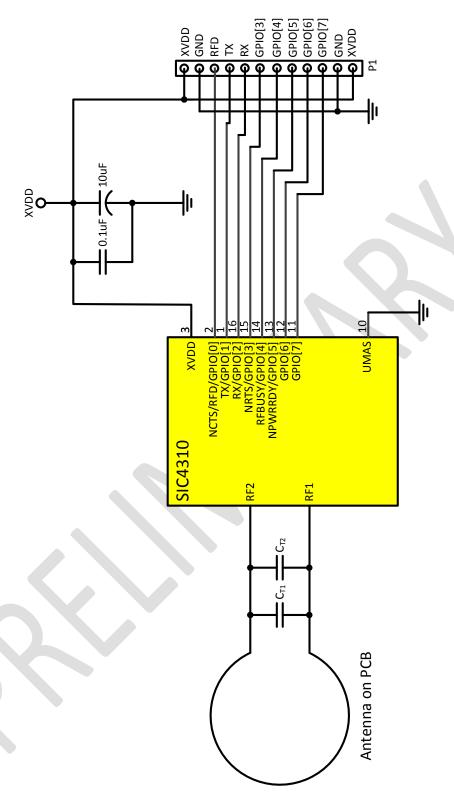


Figure 2 Simplified schematic diagram of SIC4310-HV



## 2. Port and Pin Selection




Figure 3 SIC4310-HV interface port.

ort/Jumper	Name	Note
P1	Interface port	O XVDD O GND O RFD O TX O RX O GPIO[3] O GPIO[5] O GPIO[6] O GPIO[7] O GND O XVDD



## 3. Specifications

## 3.1 Absolute maximum rating

Stresses above those listed under Absolute Maximum Ratings may cause permanent damage to the device. Exposure to the absolute maximum rating conditions for an extended period of time may affect the device reliability. Only one absolute maximum rating can be applied at a time.

Table 2 Absolute maximum rating					
Parameter	Rating				
Power supply input voltage	3V to 3.6V				
Operating Temperature Range	-40 °C to +85 °C				
Storage Temperature Range	-40 °C to +85 °C				

## 3.2 Electrical characteristic

Table 3 Operating condition							
Parameter	Description		Тур	Max	Unit	Conditions	
VDD	Input Supply Voltage	3	3.3	3.6	V		
I <sub>XVDD</sub>	Supply current at XVDD pin			10	mA	<ul> <li>Read range = 0 cm</li> <li>Up to the power supplied from the NFC phone</li> </ul>	
$V_{GPIO}$	GPIO Voltage		3.3		٧		

Table 4 Performance Characteristic						
Parameter	Description	Min	Тур	Max	Unit	Conditions
Read range	Read range		TBD		cm	
UART Speed	UART Communication Speed	9.6		115.2	Kbit/s	

Table 5 Physical Characteristic						
Parameter	Description	Value	Unit	Conditions		
Dimension	Width	48	mm			
	Length	48	mm			
	Height	TBD	mm			
Weight	Weight	TDB	gram			

licon craft

The Intelligence and Innovation

## 4. Usage

Before operating the SIC4310-HV, user shall check the following lists to ensure the correct operation.

## 4.1 Power setup

If SIC4310 is set to **use the external 3.3V supply**, user shall follow the instructions in "Special configuration for using external supply voltage" application note before power-up the SIC4310-HV.





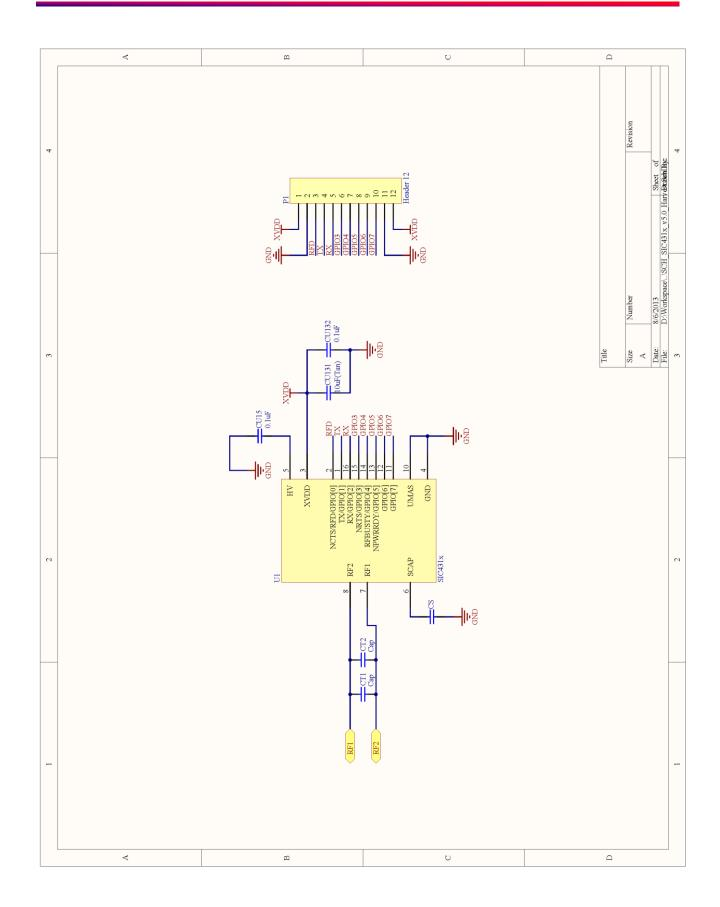


Figure 4 Schematic Diagram